Specifications



# FIXING BASE 80MM WITH BLACK SUPPORT TUBE

XVBZ02

## Main

Range of product	Harmony XVB
Accessory / separate part designation	Fixing base
Product or component type	Fixing base
Accessory / separate part category	Mounting and fixing accessories
Accessory / separate part destination	Beacons and indicator banks Ø 70 mm

# Complementary

Accessory / separate part type	Fixing base
Product compatibility	XVBL. XVBC.
Kit composition	Black plastic fixing plate Ø 25 mm aluminium support tube
Height under base unit	80 mm
Colour	Black aluminium
Net weight	0.11 kg

## **Packing Units**

Unit Type of Package 1	PCE
Number of Units in Package 1	1
Package 1 Height	7.000 cm
Package 1 Width	7.000 cm
Package 1 Length	12.200 cm
Package 1 Weight	85.900 g
Unit Type of Package 2	S04
Number of Units in Package 2	100
Package 2 Height	30.000 cm
Package 2 Width	40.000 cm
Package 2 Length	60.000 cm
Package 2 Weight	9.425 kg
Unit Type of Package 3	P06
Number of Units in Package 3	400
Package 3 Height	75.000 cm

Package 3 Width	60.000 cm
Package 3 Length	80.000 cm
Package 3 Weight	50.700 kg

# **Contractual warranty**

Warranty

18 months

# 🜔 Environmental Data

Schneider Electric aims to achieve Net Zero status by 2050 through supply chain partnerships, lower impact materials, and circularity via our ongoing "Use Better, Use Longer, Use Again" campaign to extend product lifetimes and recyclability.

1

#### Environmental Data explained >

How we assess product sustainability >

#### 7 Environmental footprint

Carbon footprint (kg.eq.CO2 per CR, Total Life cycle)

#### **Use Better**

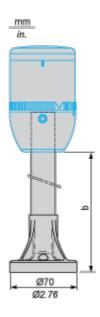
⊗ Materials and Substances	
Packaging made with recycled cardboard	Yes
Packaging without single use plastic	Yes
EU RoHS Directive	Pro-active compliance (Product out of EU RoHS legal scope)
SCIP Number	820bfe30-3066-4d67-842a-9314ccc6746b
REACh Regulation	REACh Declaration

#### Use Again

$^{\circlearrowright}$ Repack and remanufacture	
Circularity Profile	No need of specific recycling operations
Take-back	Νο

## **Dimensions Drawings**

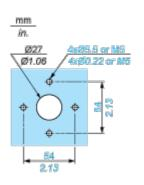
## Dimensions and Mounting



Height under base unit	
b in mm	b in in.
80	3.15

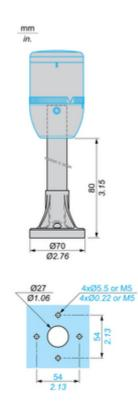
Mounting and Clearance

### Panel Cut-Out




## **Technical Illustration**

## Dimensions



Offer Marketing Illustration

#### **Product benefits / Features**



25 May 2025

#### Offer Marketing Illustration

#### **Product benefits / Features**




Image of product / Alternate images

Alternative









